



Australian Government

Jobs and Skills Australia

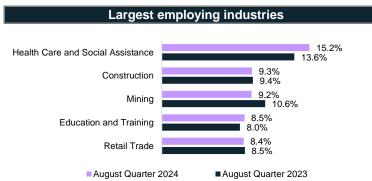
Labour Market Dashboard Western Australia

Labour market summary table												
	Employment			Unemployment			Unemployment rate		Participation rate		Youth unemployment rate	
	Oct-24 ('000)	Oct-23 ('000)	Change (%)	Oct-24 ('000)	Oct-23 ('000)	Change (%)	Oct-24 (%)	Oct-23 (%)	Oct-24 (%)	Oct-23 (%)	Oct-24 (%)	Oct-23 (%)
Western Australia	1,618.4	1,574.4	2.8	67.8	61.5	10.3	4.0	3.8	68.8	69.0	9.8	8.5
Australia	14,537.5	14,150.4	2.7	625.8	559.3	11.9	4.1	3.8	67.1	66.8	9.2	9.3

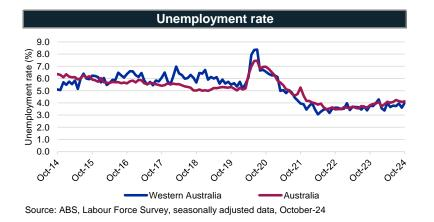
Source: ABS, Labour Force Survey, seasonally adjusted data, October-24

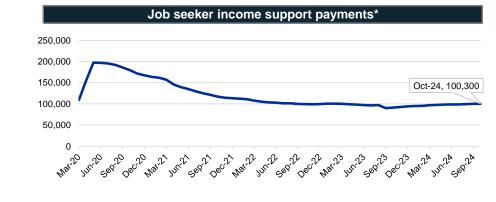


Source: ABS, Labour Force Survey, seasonally adjusted data, October-24

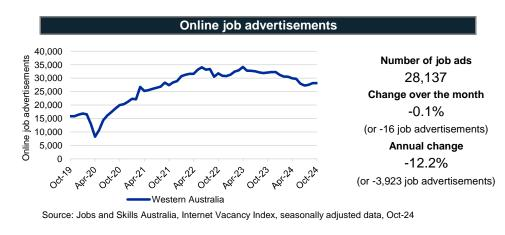


Source: ABS, Labour Force Survey, Detailed, four quarter averages, August-24 quarter

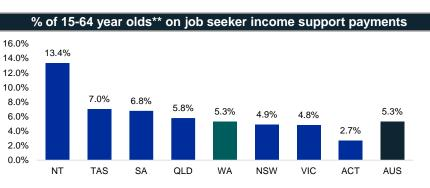




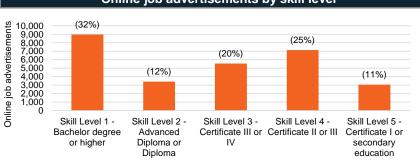
Change in job seeker income support payments						
	Western Australia	Australia				
Payments - October 2023	91,040	833,965				
Payments - October 2024	100,300	922,225				
Change (Oct 2023 to Oct 2024)	♠ 9,260	▲ 88,260				
Change % (Oct 2023 to Oct 2024)	1 0.2%	1 0.6%				



Change in job seeker income support payments						
	Western Australia	Australia				
Payments - October 2023	91,040	833,965				
Payments - October 2024	100,300	922,225				
Change (Oct 2023 to Oct 2024)	9 ,260	♠ 88,260				
Change % (Oct 2023 to Oct 2024)	10.2%	1 0.6%				



Source: Department of Social Services, JobSeeker and Youth Allowance (other) payment recipients, data.gov.au, Oct-24; ABS, Estimated Resident Population (ERP), Jun-23

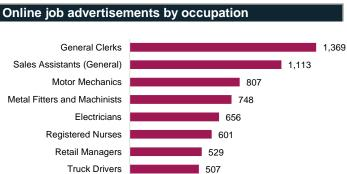


Notes: Data in the labour market summary table are seasonally adjusted estimates, *Job seeker payments include those who are in receipt of either JobSeeker (aged 22 and over but under the Age Pension qualifying age) or Youth Allowance (other) payments (those aged 16 to 21). The reporting population for income support payments has changed to include those who are suspended from payment for JobSeeker payments and those who are suspended from payment for Youth Allowance. Note that not everyone in receipt of income support is on the caseload. Data are published on data.gov.au.** ERP estimates are only available by standard 5 year age groups. For further information about the data, refer to the Employment Region Labour Market Dashboards data sources and quality document at jobsandskills.gov.au. For enquiries related to this dashboard, contact RegionalWorkforceAssessment@jobsandskills.gov.au.

Data current as at 21 November 2024

Refer to source notes for data reference periods

This Labour Market Dashboard provides a summary of the key indicators for the Western Australian labour market. Dashboards for Australia and Employment Regions are also available.



Source: Jobs and Skills Australia, Internet Vacancy Index, seasonally adjusted data, Oct-24



Source: Jobs and Skills Australia, Internet Vacancy Index, seasonally adjusted data, Oct-24