



## Sydney South West Employment Region

**New South Wales** 

## **Labour Market Dashboard**

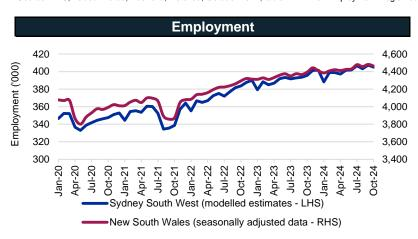
## Data current as at 21 November 2024

Refer to source notes for data reference periods

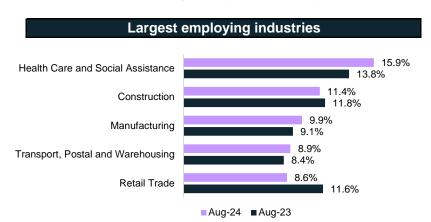
This **Labour Market Dashboard** provides key indicators for the labour market by Employment Region and is updated monthly.



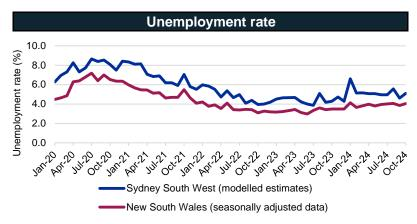
Source: ABS, Labour Force, Australia, Detailed, October 2024, table MRM1 for Employment Region data, except for the youth unemployment rate, which is a 12-month average of the original estimates. Remaining data are seasonally adjusted.



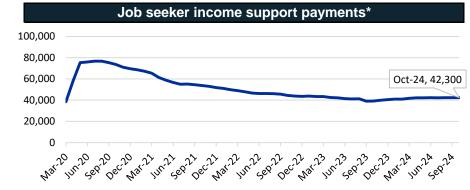
Source: ABS, Labour Force Survey, MRM1 (modelled estimates), October-24



Source: ABS, Labour Force Survey, Detailed, four quarter averages, August-24 quarter



Source: ABS, Labour Force Survey, MRM1 (modelled estimates), October-24



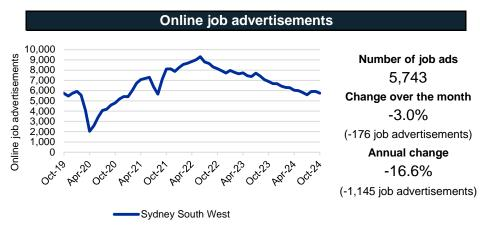
Change in job seeker income support payments					
	Sydney South West		New South Wales		
Payments - Oct 2023	39,190		239,740		
Payments - Oct 2024	42,300		264,390		
Change from Oct 2023 to Oct 2024	3,110	<b>1</b>	24,650		
	7.9%	1	10.3%		

% of 15-64 year olds**on job seeker income support payments				
	total persons on job seeker income support	% of 15-64 year olds on job seeker income support		
Sydney South West	42,300	6.5%		
New South Wales	264,390	4.9%		
Australia	922,225	5.3%		

Source: Department of Social Services, JobSeeker and Youth Allowance (other) payment recipients, Oct-24; ABS, Estimated Resident Population, Jun-23

LGAs with highest unemployment rates (%)						
Local Government Area (LGA)	Jun-24	Jun-23				
Fairfield	7.9	8.0				
Campbelltown (NSW)	6.4	4.9				
Canterbury-Bankstown	5.8	5.6				
Liverpool	4.7	4.6				
Sutherland	2.4	2.0				

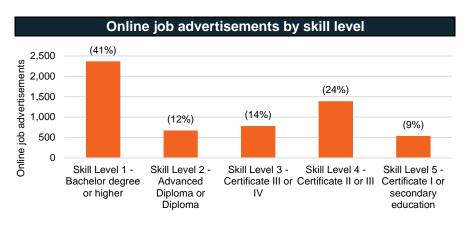
For more insights, access SALM data via jobsandskills.gov.au. Source: Jobs and Skills Australia, Small Area Labour Markets, smoothed data, June-24 quarter



Source: Jobs and Skills Australia, Internet Vacancy Index, seasonally adjusted data, October-24



Source: Jobs and Skills Australia, Internet Vacancy Index, 3 month average of original data, October-24



Source: Jobs and Skills Australia, Internet Vacancy Index, seasonally adjusted data, October-24

Note: Data are not readily available by Employment Region. ABS modelled estimates are based on the Sydney - Outer South West; and Sydney - South West SA4. The Internet Vacancy Index (IVI) and income support data are apportioned to Employment Regions using an SA2 based concordance. \*Job seeker payments include those who are in receipt of either JobSeeker (aged 22 and over but under the Age Pension qualifying age) or Youth Allowance (other) payments (those aged 16 to 21). The reporting population for income support payments has changed to include those who are suspended from payment, and those who are current but on zero rate of payment for JobSeeker payments and those who are suspended from payment for Youth Allowance. Note that not everyone in receipt of income support is on the caseload. Data are published on data.gov.au. \*\*Estimated Resident Population estimates are only available by standard 5 year age groups. For more information about the data in this dashboard, refer to the Employment Region Labour Market Dashboard data sources and quality document on jobsandskills.gov.au.

#Given the volatility of the underlying data, industry employment porportions should be treated with a high degree of caution, particularly change over the year figures.