

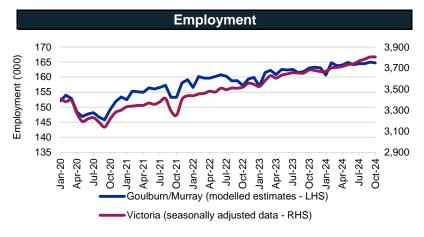
Goulburn/Murray **Employment Region**

Victoria

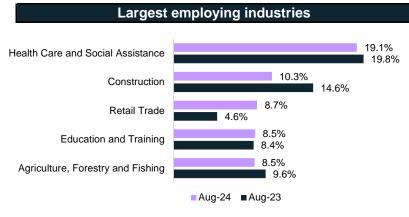
Labour Market Dashboard

Labour market summary table												
	Employment			Unemployment		Unemployment rate		Participation rate		Youth unemployment rate		
	Oct-24	Oct-23	Change	Oct-24	Oct-23	Change	Oct-24	Oct-23	Oct-24	Oct-23	Oct-24	Oct-23
	('000)	('000)	(%)	('000)	('000)	(%)	(%)	(%)	(%)	(%)	(%)	(%)
Goulburn/Murray	164.7	163.1	1.0	5.5	4.7	17.1	3.2	2.8	63.0	62.5	5.5	2.8
Victoria	3,805.5	3,683.5	3.3	181.1	147.6	22.7	4.5	3.9	68.4	67.6	10.5	8.7
Australia	14,537.5	14,150.4	2.7	625.8	559.3	11.9	4.1	3.8	67.1	66.8	9.2	9.3

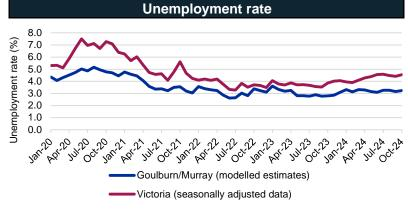
Source: ABS, Labour Force, Australia, Detailed, October 2024, table MRM1 for Employment Region data, except for the vouth unemployment rate, which is a 12-month average of the original estimates from the Labour Force Survey. State youth unemployment rates are 12-month averages of original estimates. Remaining data are seasonally adjusted.



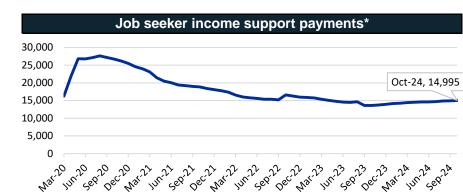
Source: ABS, Labour Force Survey, MRM1 (modelled estimates), October-24



Source: ABS, Labour Force Survey, Detailed, four quarter averages, August-24 quarter#







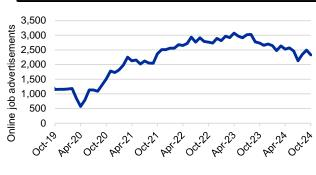
Change in job seeker income support payments						
	Goulburn/Murray		Victoria			
Payments - Oct 2023	13,610		187,470			
Payments - Oct 2024	14,995		216,030			
Change from Oct 2023 to	1,385	1	28,560			
Oct 2024	10.2%	1	15.2%			

% of 15-64 year olds**on job seeker income support payments					
	total persons on job seeker income support	% of 15-64 year olds on job seeker income support			
Goulburn/Murray	14,995	6.6%			
Victoria	216,030	4.8%			
Australia	922,225	5.3%			

Source: Department of Social Services, JobSeeker and Youth Allowance (other) payment recipients, Oct-24; ABS, Estimated Resident Population, Jun-23

LGAs with highest unemployment rates (%)							
Local Government Area (LGA)	Jun-24	Jun-23					
Albury	4.4	4.5					
Mitchell	4.4	3.4					
Benalla	4.2	3.7					
Wodonga	4.0	3.5					
Wangaratta	3.5	2.9					

For more insights, access SALM data via jobsandskills.gov.au. Source: Jobs and Skills Australia, Small Area Labour Markets, smoothed data, June-24 quarter

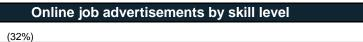


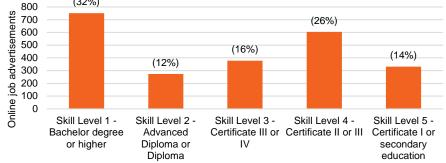
Source: Jobs and Skills Australia, Internet Vacancy Index, seasonally adjusted data, October-24

Registered Nurses Sales Assistants (General)

Other Miscellaneous Labourers

October-24





Source: Jobs and Skills Australia, Internet Vacancy Index, seasonally adjusted data, October-24

Note: Data are not readily available by Employment Region. ABS modelled estimates are based on the Hume; and Shepparton SA4. The Internet Vacancy Index (IVI) and income support data are apportioned to Employment Regions using an SA2 based concordance. *Job seeker payments include those who are in receipt of either JobSeeker (aged 22 and over but under the Age Pension qualifying age) or Youth Allowance (other) payments (those aged 16 to 21). The reporting population for income support payments has changed to include those who are suspended from payment, and those who are current but on zero rate of payment for JobSeeker payments and those who are suspended from payment for Youth Allowance. Note that not everyone in receipt of income support is on the caseload. Data are published on data.gov.au. **Estimated Resident Population estimates are only available by standard 5 year age groups. For more information about the data in this dashboard, refer to the Employment Region Labour Market Dashboard data sources and quality document on jobsandskills.gov.au.

#Given the volatility of the underlying data, industry employment porportions should be treated with a high degree of caution, particularly change over the year figures.

Data current as at 21 November 2024

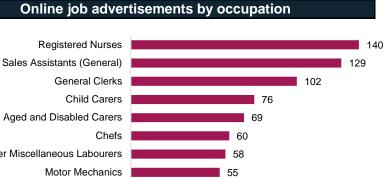
Refer to source notes for data reference periods

This Labour Market Dashboard provides key indicators for the labour market by Employment Region and is updated monthly.

Online job advertisements

Number of job ads 2,330 Change over the month -6.5% (-162 job advertisements) Annual change -14.8% (-405 job advertisements)

Goulburn/Murray



Source: Jobs and Skills Australia, Internet Vacancy Index, 3 month average of original data,